

### **Cambridge International Examinations**

Cambridge International General Certificate of Secondary Education

CANDIDATE NAME					
CENTRE NUMBER			CANDIDATE NUMBER		

# 66078533333

### **CAMBRIDGE INTERNATIONAL MATHEMATICS**

0607/31

Paper 3 (Core) October/November 2018

1 hour 45 minutes

Candidates answer on the Question Paper.

Additional Materials: Geometrical Instruments

**Graphics Calculator** 

### **READ THESE INSTRUCTIONS FIRST**

Write your Centre number, candidate number and name on all the work you hand in.

Write in dark blue or black pen.

Do not use staples, paper clips, highlighters, glue or correction fluid.

You may use an HB pencil for any diagrams or graphs.

DO NOT WRITE IN ANY BARCODES.

Answer all the questions.

Unless instructed otherwise, give your answers exactly or correct to three significant figures as appropriate. Answers in degrees should be given to one decimal place.

For  $\pi$ , use your calculator value.

You must show all the relevant working to gain full marks and you will be given marks for correct methods, including sketches, even if your answer is incorrect.

The number of marks is given in brackets [] at the end of each question or part question.

The total number of marks for this paper is 96.

This document consists of 16 printed pages.



### Formula List

 $A = \frac{1}{2}bh$ 

Area, A, of triangle, base b, height h.

Area, A, of circle, radius r.  $A = \pi r^2$ 

Circumference, C, of circle, radius r.  $C = 2\pi r$ 

Curved surface area, A, of cylinder of radius r, height h.  $A = 2\pi rh$ 

Curved surface area, A, of cone of radius r, sloping edge l.  $A = \pi r l$ 

Curved surface area, A, of sphere of radius r.  $A = 4\pi r^2$ 

Volume, V, of prism, cross-sectional area A, length l. V = Al

Volume, V, of pyramid, base area A, height h.  $V = \frac{1}{3}Ah$ 

Volume, V, of cylinder of radius r, height h.  $V = \pi r^2 h$ 

Volume, V, of cone of radius r, height h.  $V = \frac{1}{3} \pi r^2 h$ 

Volume, V, of sphere of radius r.  $V = \frac{4}{3} \pi r^3$ 

# Answer **all** the questions.

1	(a)	(i)	Write 88%	as a deci	imal.									
		(ii)	Write 0.3 a	s a fracti	on.									
		(iii)	Shade 60%	of this c	liagram	l <b>.</b>				•				. [-]
														[1]
	<b>(b)</b>	Fino	d the value o	f										
		(i)	6 <sup>3</sup> ,											
		(ii)	$\sqrt{6.4}$ , givir	ig vour a	nswer (	correct	to 1 de	cimal n	lace		•••••	•••••		 . [1]
		()	, ,, ,, ,,	-8 )					,					
			400								•••••			 . [2]
		(iii)	$\frac{489}{21.2 + 8.8}$											
											•••••		•••••	 . [1]
	(c)	Con	nplete the lis	t of facto	ors of 1	2.								

1 , ...... , .... , .... , .... , .... , 12 [1]

2	One	day.	Pat and	Terry	walk	to	school

(a)	It takes Pat 10 minutes 7 seconds to walk to school.
	It takes Terry 14 minutes 49 seconds to walk to school

(	(i)	Who	takes	the	least	time	and	by	how	much's

..... takes the least time by ..... minutes ..... seconds [1]

(ii) When Pat left home, her watch showed this time.

Hours	Minutes	Seconds
7	58	45

What time did the watch show when Pat arrived at school?

Hours	Minutes	Seconds		
•••••	•••••	•••••		

[2]

**(b)** Pat lives 0.78 km from school.

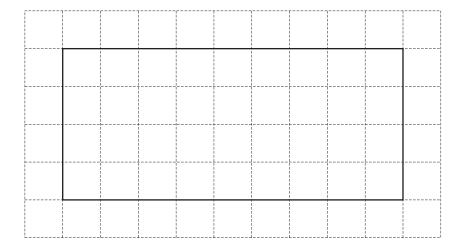
Terry lives  $\frac{7}{8}$  km from school.

Work out who lives closer to school and by how much. Give your answer in metres.

lives closer by ...... metres [2]

(c)	One day Pat takes 1180 steps on her way to school. The next day she takes 15% more steps.
	Work out how many <b>more</b> steps she takes.
	[1]
(d)	On a different day Pat takes 1240 steps on her way to school and Terry takes 1400 steps.
	Write the ratio 1240: 1400 in its simplest form.
	ro
	: [2]

3 Here is a rectangle drawn on a 1 cm<sup>2</sup> grid.



(a) Work out the perimeter and the area of the rectangle.

<b>5</b>	
Perimeter =	 cm

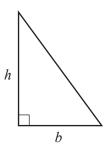
Area = 
$$cm^2$$
 [2]

**(b)** A square has the same **area** as the rectangle.

Work out the length of one side of the square.

cm	[2]
 CIII	121

(c)

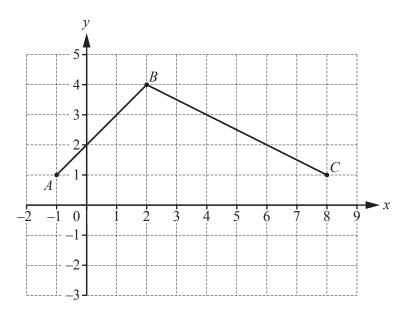


NOT TO SCALE

Work out a value for b and a value for h so that this triangle has the same area as the rectangle.

$$h =$$
 cm [3]

(a)	Her	e are the first four terms of	a seque	nce.				
			1	4	7	10		
	(i)	Write down the next two t	erms of	this se	equence.			
							,	Г17
	(ii)	Write down the rule to fin	d the ne	xt term	1.		, , , , , , , , , , , , , , , , , , , ,	L-1
	, ,							[1]
(b)	Her	e are the first four terms of	another	sequer	nce.			
			80	40	20	10		
	Wri	te down the next four terms	s of this	seque	nce.			
				• • • • • • • • • • • • • • • • • • • •	,		,	[2]
(c)	Her	e are the first five terms of	a differe	nt sequ	uence.			
			1	3	5 7	9		
	(i)	Find the <i>n</i> th term.						
								[2]
	(ii)	Explain why multiplying term in the sequence.	together	any t	wo term	s in this	s sequence gives an answer that is als	юа
								[1]



(a)	Write	down	the	co-ordinates	$\alpha f$

(:)	maint	D
(i)	point	D.

(ii) point 
$$A$$
.

## **(b)** ABCD is a kite.

<b>(:</b> )	On the ari	d plat tha	point D and	aammlata	tha Irita
(1)	On the grid	i pioi ine	point 11 and	complete	тпе кие

[1]

Write down the co-ordinates of point D.

(c) On the grid, draw the line of symmetry of the kite.

•	•	•	•	•	•	,	•	•	•	•	•	•	•	•	•	•	•	•	•	•	•	•	)		L	1	٠.	

(d) The equation of the line BC is 2y + x = 10.

Rearrange 2y + x = 10 to make y the subject.

$$y = \dots$$
 [2]

Write down the gradient of the line *BC*.

(e) The equation of the line AB is y = x + 2.

Write down the equation of the line parallel to AB, passing through the point (0, -4).

.....[2]

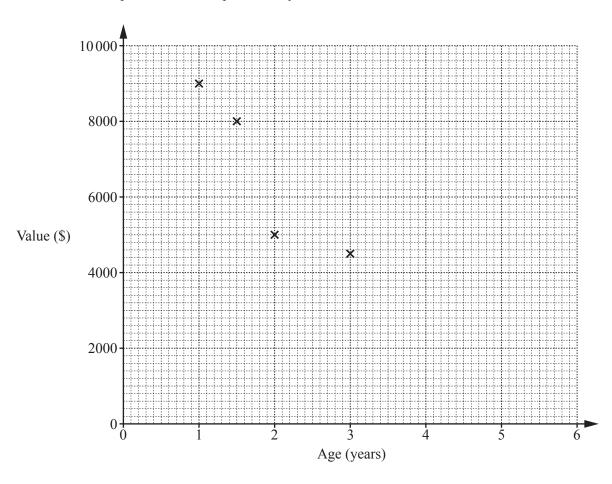
(a)	(i) Work out the value of $9y + 12$ when $y = 5$ .	
		[1]
	(ii) Factorise $9y + 12$ .	
		[1]
(b)	Solve these equations.	
	(i) $\frac{x}{2} = 8$	
		x =  [1]
	(ii) $3x - 5 = 7$	
		<i>x</i> =[2]
(c)	Multiply out the brackets and simplify. $(x+3)(x+2)$	
	(x+3)(x+2)	
		[2]
(d)	Write down the value of $x^0$ .	
		[1]
(e)	Simplify fully.	
	(i) $t^5 \times t^3$	
		[1]
	(ii) $(p^4)^2$	
	$18v^9$	[1]
	(iii) $\frac{18y^9}{6y^3}$	
		[0]

7 The table shows how the value of a car changes as it gets older.

Age (years)	1	1.5	2	3	4	4.5	5	6
Value (\$)	9000	8000	5000	4500	3000	2500	2000	2000

(a) Complete the scatter diagram.

The first four points have been plotted for you.



[2]

[2]

**(b)** What type of correlation is shown in your scatter diagram?

[1]

(c) (i) Find the mean age and the mean value.

Mean age = ..... years

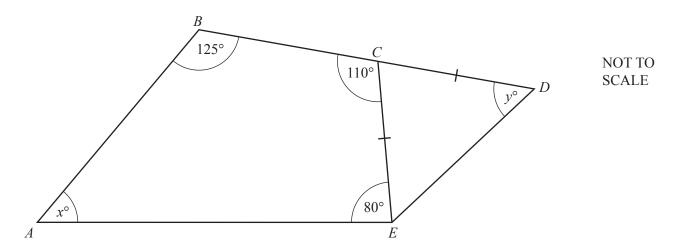
Mean value = \$ ..... [2]

(ii) On the scatter diagram, draw a line of best fit.

(d) Use your line of best fit to estimate the value of the car when it was 2.5 years old.

\$ ......[1]

8 (a) In the diagram, BCD is a straight line and CE = CD.



Work out the value of

(i) x,

r =	[2	1
$\lambda$	   4	ı

(ii) y.

$$y =$$
 [2]

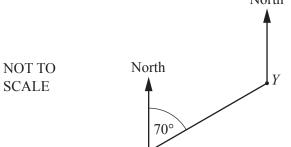
**(b)** On a map, two towns are 8.5 cm apart.

The scale of the map is 1 centimetre represents 5 kilometres.

Work out the actual distance between the two towns.

......km [1]

(c)



The bearing of Y from X is  $070^{\circ}$ .

Work out the bearing of X from Y.

.....[2] **Turn over** 

0607/31/O/N/18

A bag contains black counters, white counters and red counters only.
 Tam takes a counter, at random, from the bag.

He records the colour of the counter and then replaces the counter in the bag. He does this 500 times.

The table below shows his results.

Colour of counter	Black	White	Red
Number of times	163	128	209

(a) Complete the relative frequency table below. Give each of your answers as a decimal.

Colour of counter	Black	White	Red
Relative frequency			

[2]

**(b)** Tam chooses another counter from the bag at random.

Work out an estimate of the probability that it is either black or white.

.....[2]

(c) There is a total of 24 counters in the bag.

Work out an estimate of the number of red counters.

.....[2]

10	(a)	Wor	k out $(8.4 \times 10^3) \times (1.5 \times 10^{-8})$ , giving your answer
		(i)	in standard form,
		(ii)	as an ordinary number. [1]
			[1]
	<b>(b)</b>	The	Sun is a sphere of radius 696 000 km.
		(i)	Write 696 000 in standard form.
		(ii)	
			$km^2$ [3]

Nur recorded the distance, d cm, that 100 people each sit from their computer screen. The table shows her results.

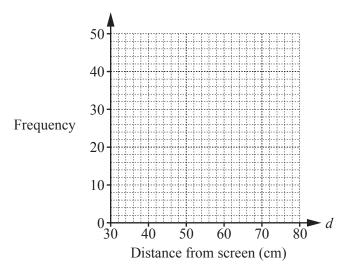
Distance from screen (d cm)	Frequency
30 < <i>d</i> ≤ 40	4
40 < d ≤ 50	50
50 < d ≤ 60	27
60 < d ≤ 70	16
70 < d ≤ 80	3

(a) Write down the modal class.

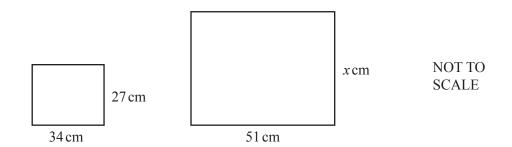
a = a = a = a = a = a = a = a = a = a =		< <i>d</i> ≤		1
---	--	--------------	--	---

**(b)** Work out an estimate of the mean distance.

(c) Draw a bar chart to show this data.



[2]

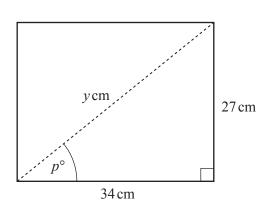


The diagram shows two rectangular computer screens.

The screens are mathematically similar.

(a) Find the value of x.

(b)



x =	 [2]

NOT TO SCALE

For the smaller computer screen, work out

(i) the value of y,

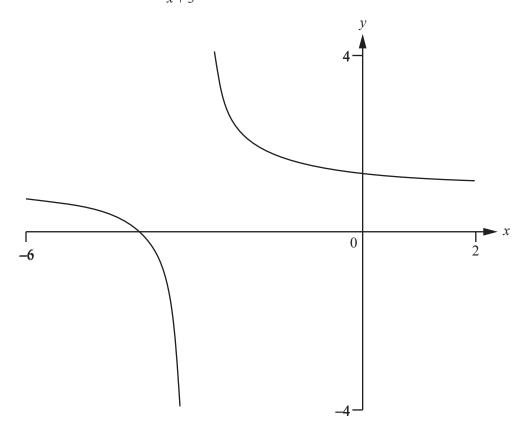
*y* = .....[2]

(ii) the value of p.

 $p = \dots$  [2]

Question 13 is printed on the next page.

Here is a sketch of the graph  $y = \frac{x+4}{x+3}$  for values of x between -6 and 2.



(a) (i) On the sketch, draw the asymptotes for this graph.

[1]

(ii) Find the equation of each asymptote you have drawn.

.....

.....[2]

**(b)** Solve the equation  $\frac{x+4}{x+3} = 3$ .

 $x = \dots$  [1]

(c) Describe fully the single transformation that maps the graph of

$$y = \frac{x+4}{x+3}$$
 onto the graph of  $y = \frac{x+4}{x+3} - 1$ .

......[2

Permission to reproduce items where third-party owned material protected by copyright is included has been sought and cleared where possible. Every reasonable effort has been made by the publisher (UCLES) to trace copyright holders, but if any items requiring clearance have unwittingly been included, the publisher will be pleased to make amends at the earliest possible opportunity.

To avoid the issue of disclosure of answer-related information to candidates, all copyright acknowledgements are reproduced online in the Cambridge International Examinations Copyright Acknowledgements Booklet. This is produced for each series of examinations and is freely available to download at www.cie.org.uk after the live examination series.

Cambridge International Examinations is part of the Cambridge Assessment Group. Cambridge Assessment is the brand name of University of Cambridge Local Examinations Syndicate (UCLES), which is itself a department of the University of Cambridge.